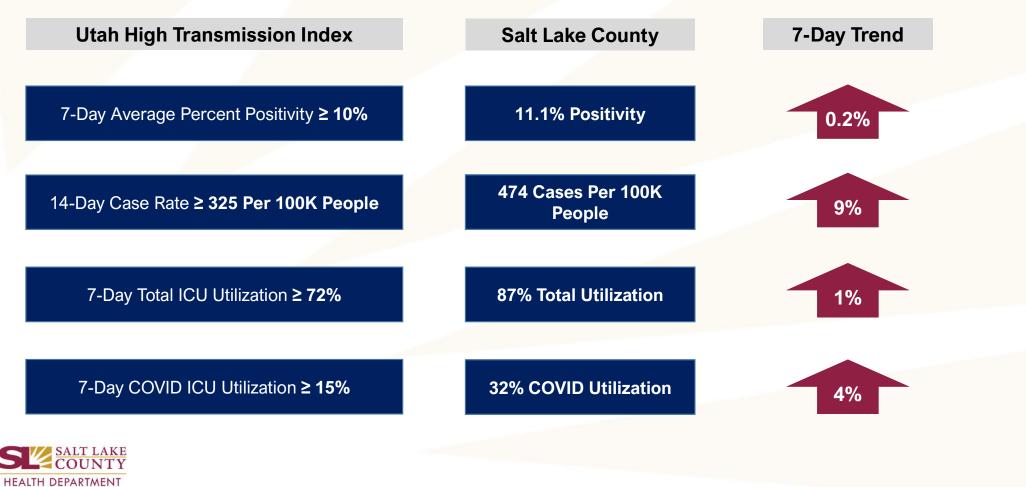
COVID-19 WEEKLY UPDATE

September 21, 2021





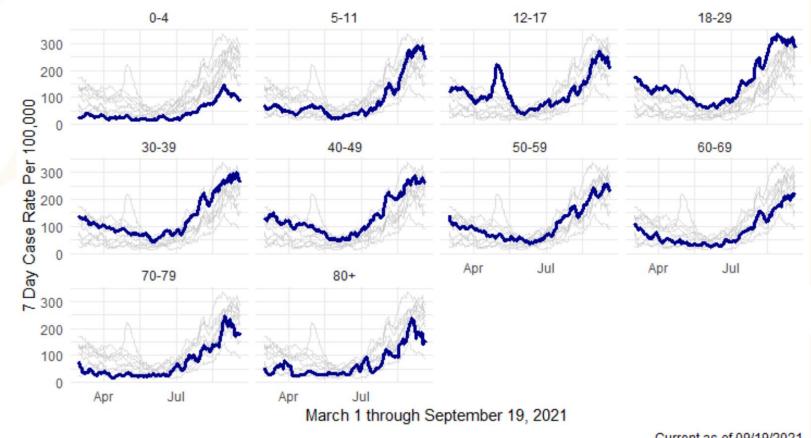


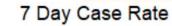
Case data as of 9/19/2021; ICU capacity as of 9/18/2021

COVID-19 Cases Are 37% Higher Than In 2020



School-Aged Cases Continue to Rise

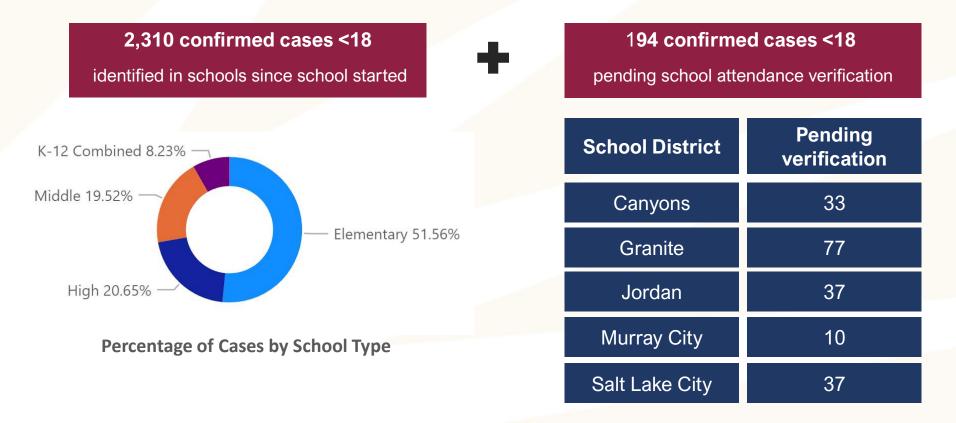






Current as of 09/19/2021

2,310 School-Associated Cases Since School Started





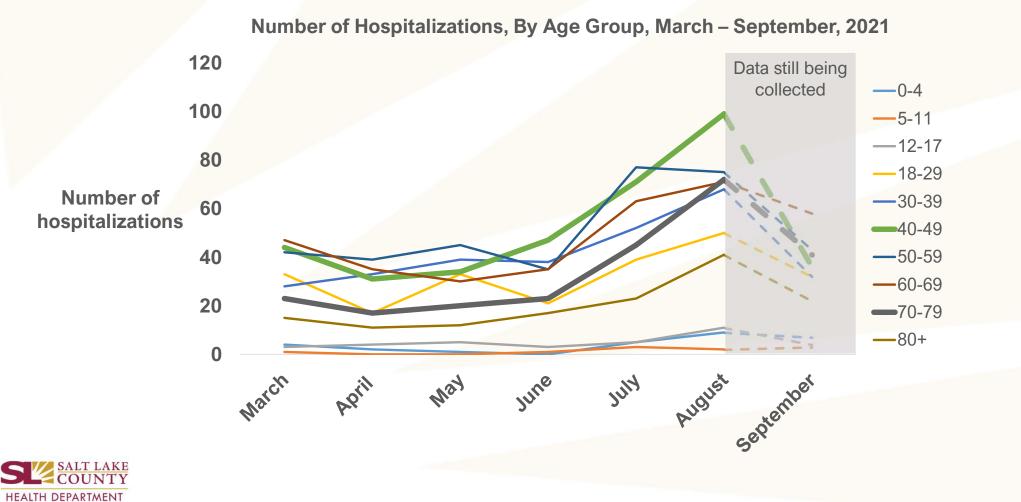
COVID-19 Case Rates By School District

O - h	School District	Elementary School		Middle/High School		% Eligible	Student
Sch		Last 14 days	Since school start	Last 14 days	Since school start	Community Vaccinated	Population
(Canyons	1297	1437	885	927	61%	33,828
	Granite	884	1223	542	1006	59%	57,740
	Jordan	1270	1512	892	1162	56%	58,294
M	urray City	1188	1224	1185	851	62%	5,917
Sal	It Lake City	1069	1152	868	922	61%	21,353

Salt Lake City School District initiated a mask mandate for the start of school. No other school district currently has a mask mandate. Case rates are per 10,000 students, adjusted for school start date where appropriate. Data do not include charter or private schools.

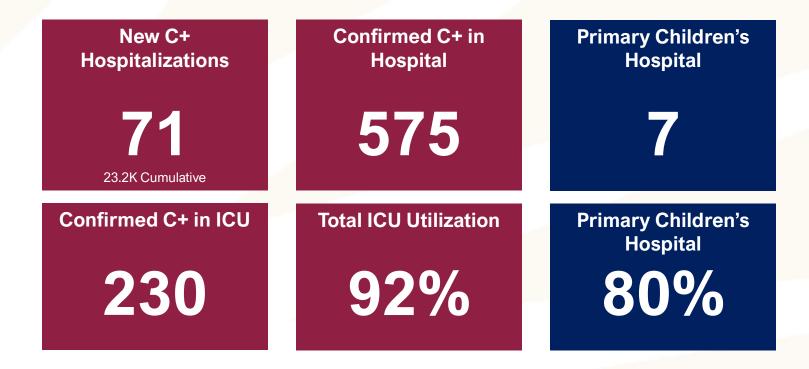


Hospitalizations Are On The Rise For Most Ages



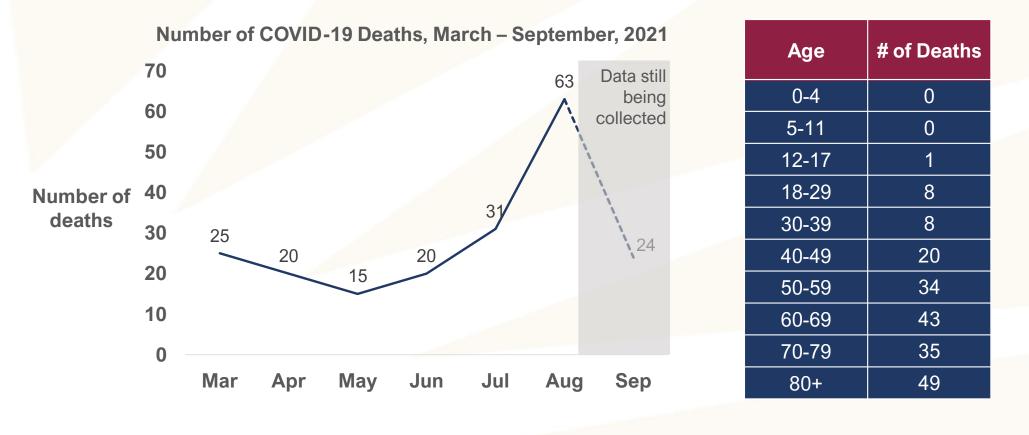
September data are incomplete and do not include pending hospitalizations. Data as of 9/19/2021

Salt Lake County ICUs Are At Capacity Today





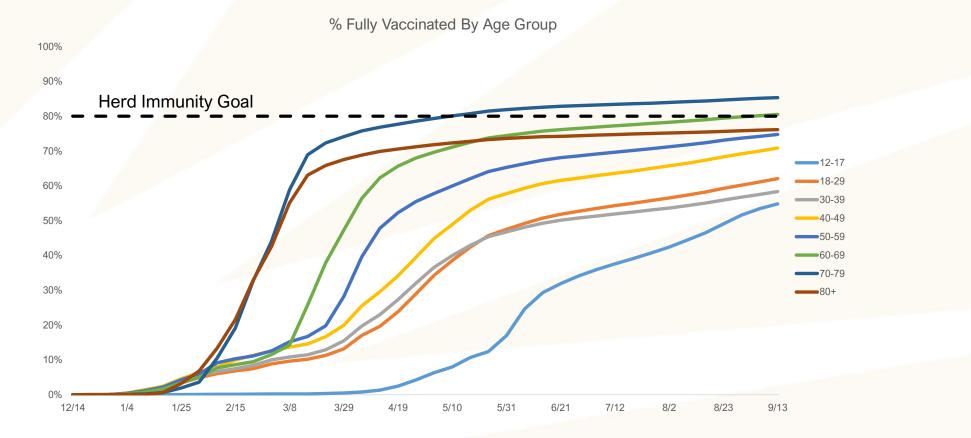
COVID-19 Deaths On The Rise Since Delta





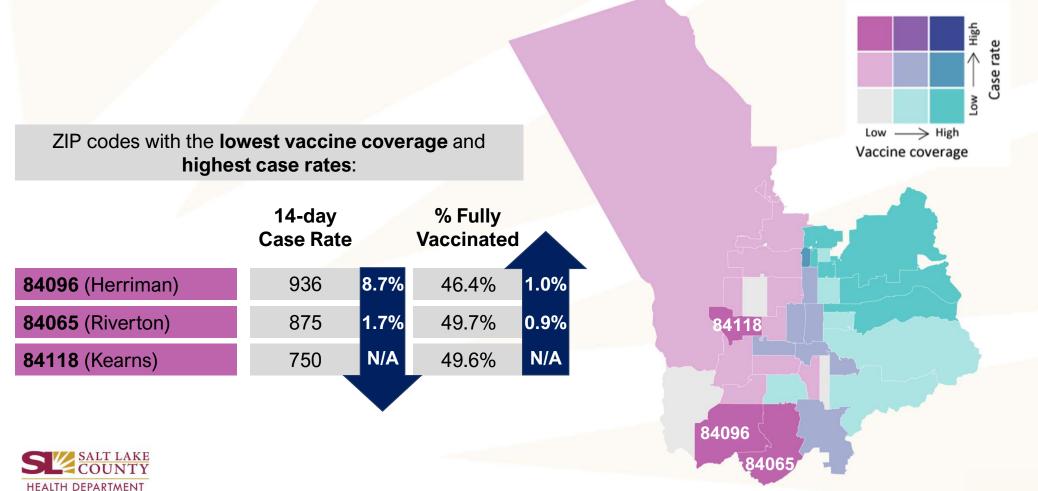
September data are incomplete and do not include pending deaths. Data as of 9/19/2021

12-17 YO Continue to Increase Faster Than Other Ages





County's Southwest Corner Continues to Drive Cases



14-day case rate is per 100,000, 9/3-9/16/21. Percent fully vaccinated is of total population, as of 9/19/2021

67% of SLCo Residents 12+ Are Fully Vaccinated

Vaccine Coverage for <i>Total Population</i> :						
	Location	Fully Vaccinated				
	Salt Lake County	54.1%				
	Utah	51.6%				
	United States	54.7%				



Location	Fully Vaccinated		
Salt Lake County	67.2%		
Utah	63.8%		
United States	64.0%		





