COVID-19 WEEKLY UPDATE

August 17, 2021



Top 3 Causes of Death by Age, SLCo, 2017-2019

Age Group	#1 Leading Cause of Death	%	#2 Leading Cause of Death	%	#3 Leading Cause of Death	%
0-4 years	Certain conditions originating in the perinatal period	41%	Congenital malformations, deformations, chromosomal abnormalities	19%	Unintentional Deaths	7%
5-11 years	Unintentional Injuries	19%	Malignant Neoplasm (Cancer)	13%	Congenital malformations, deformations, and chromosomal abnormalities	11%
12-17 years	Intentional Self- Harm	37%	Unintentional Injuries	22%	Assault (homicide)	10%



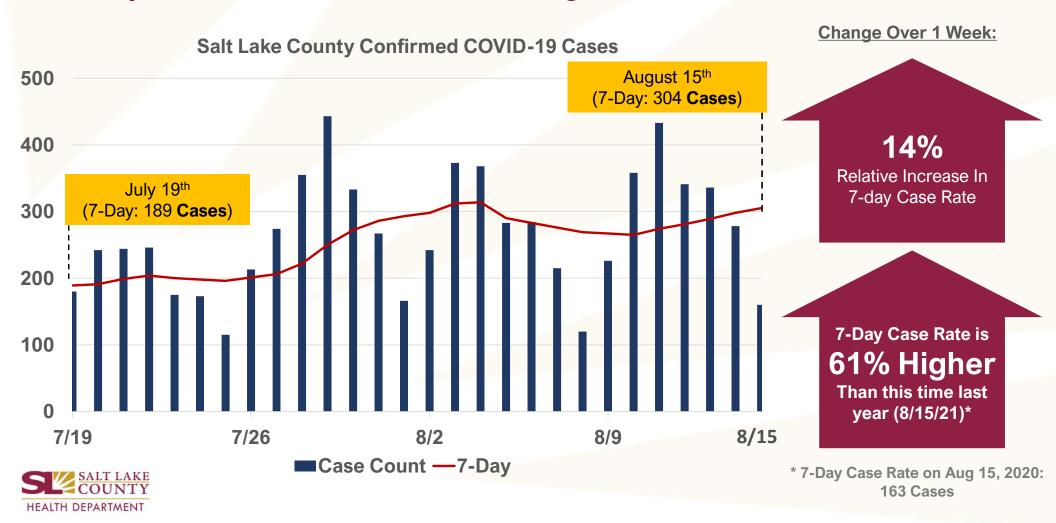
Salt Lake County Continues To Be At High Transmission

7-Day Trend **Utah High Transmission Index Salt Lake County** 12.2% Positivity 7-Day Average Percent Positivity ≥ 10% 0.6% 333 Cases Per 100K 14-Day Case Rate ≥ 325 Per 100K People 1.8% **People** 85% Total Utilization* 7-Day Total ICU Utilization ≥ **72**% 3% 7-Day COVID ICU Utilization ≥ 15% 23% COVID Utilization



*NOTE: 7-Day ICU Utilization on **August 15, 2020**: **70%**

7-Day Case Rate Is 61% Higher Than Last Year



63% of SLCo Residents 12+ Are Fully Vaccinated

Vaccination Rates for *Total Population*:

Location	Population Fully Vaccinated	
Salt Lake County	50.5%	
Utah	47.5%	
United States	50.8%	

Vaccination Rates for *Eligible Population (12+):*

Location	Population Fully Vaccinated	
Salt Lake County	62.7%	
Utah	58.8%	
United States	59.4%	

Change Over Past Week







Herriman and Riverton Continue to be Hot Spots

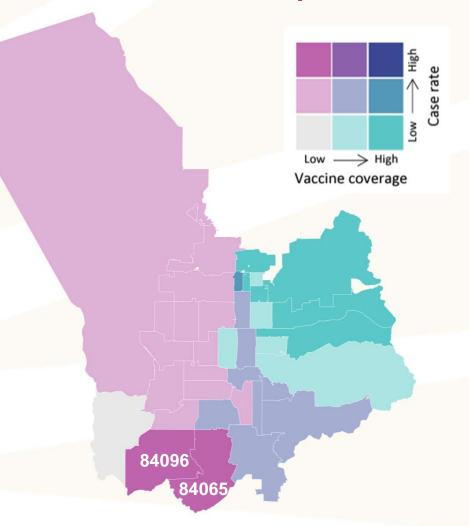
Zip Codes with the lowest vaccination coverage and highest case rates:

	Case Rate Per 100K*	% Fully Vaccinated**	
84096 (Herriman)	534	42.0%	
84065 (Riverton)	495	45.6%	

* 14-Day Case Rate from 8/2 - 8/15

^{**} Cumulative Vaccination as of 8/15



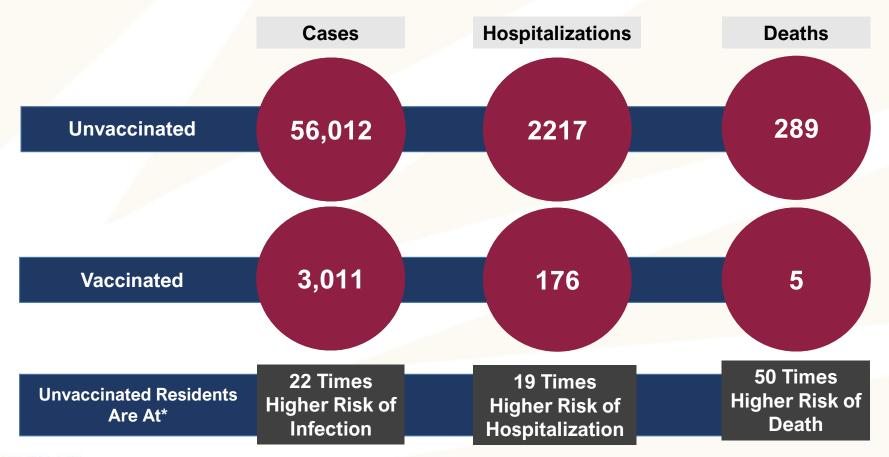


K-6 Case Rate Is 4 Times Higher Than Last Year





Vaccines Protected Residents Throughout 2021





^{*}These data are rate ratios for % of vaccinated and unvaccinated residents that are cases, hospitalizations, and deaths

Current ICU utilization remains high

New C+ Hospitalizations

60

20.530 Cumulative

Confirmed C+ in ICU

153

Confirmed C+ in Hospital

378

Total ICU Utilization

85%



Upcoming School Vaccination Clinics



Itineris Early College HS	8/17/2021
Glendale Middle School	8/20/2021
SLCC Taylorsville Campus	8/24/2021
Juan Diego Catholic HS	8/24/2021
Utah International Charter School	8/25/2021
Waterford School	8/25/2021
Matheson Junior HS	8/25/2021
SLCC South City Campus	8/25/2021
SLCC Jordan Campus	8/26/2021
Northwest Middle School	8/31/2021
Rose Park Elementary School	8/31/2021
SLCC Taylorsville Campus	9/02/2021
Dual Immersion Academy	9/03/2021
Glendale Middle School	9/10/2021

