

Community Services Department

Holly M. Yocom - Department Director Robin B. Chalhoub - Associate Department Director


Our Team

Community Services Department



Arts & Culture

Matt Castillo – Acting-in Director



Clark Planetarium

Lindsie Smith – Director



County Library

Jim Cooper – Director




Discovery Gateway

Kathleen Bodenlos – Director

Our Team

Community Services Department





Dan Hayes – General Manager



Parks & Rec

Martin Jensen – Director



ZAP

Kirsten Darrington – Director



Administration

Lori Okino – Dept. Fiscal Administrator

Isabelle Roehrig – Administrative Assistant

June 2020 COVID-19 Cuts

Community Services Department

Operations

Division	Expenses	Revenue
Arts & Culture	(1,006,432)	(1,571,904)
Clark Planetarium	(866,287)	(1,047,635)
Eccles Theater	(1,784,090)	(4,942,395)
Equestrian Park	_	(260,700)
Golf	(760,243)	(3,229,650)
Library	(411,684)	(308,000)
Parks	(1,237,395)	(690,000)
Recreation	(2,231,104)	(7,867,117)
Zoo, Arts and Parks-Admin	(15,250)	-
Total	(8,312,485)	(19,917,401)

Capital

Division	Expenses	Revenue
Arts & Culture	(371,259)	-
Clark Planetarium	(90,000)	-
Eccles Theater	(178,000)	-
Equestrian Park	(136,523)	-
Golf	(141)	(102,350)
Parks & Recreation	(5,924,250)	-
Total	(6,700,173)	(102,350)

Department Budget Community Services Department

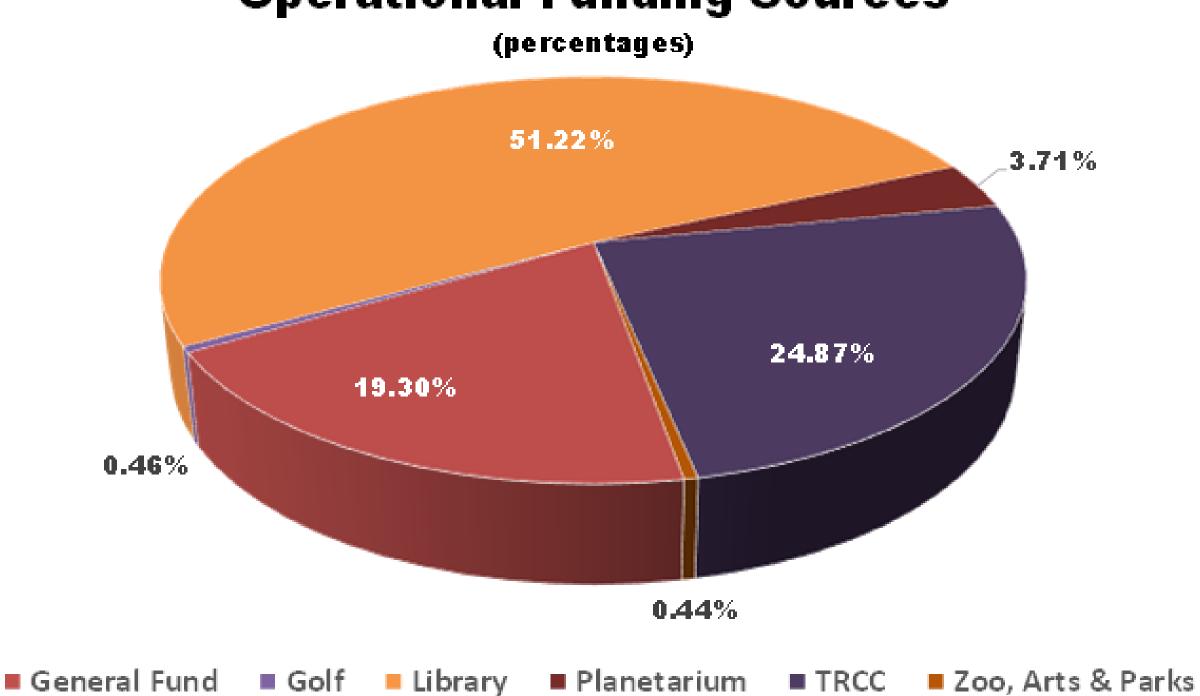
2021 PROPOSED BUDGET	Total Expenses	Operating Revenue	Balance Sheet	SLCo Funding	Total FTEs	New FTEs Requested
Arts & Culture	8,629,627	1,928,921	-	6,700,706	55.25	-
Clark Planetarium	5,982,492	2,437,133	-	3,545,359	32.00	-
Eccles Theater	8,015,389	2,351,806	-	5,663,583	24.25	-
Equestrian Park	2,153,197	731,716	-	1,421,481	-	-
Golf	8,759,221	7,497,513	300,000	1,561,708	38.00	-
Library	45,386,986	1,113,209	-	44,273,777	438.00	28.00
Millcreek Canyon	1,000,000	1,000,000	-	-	-	-
Open Space	681,234	2,700	-	678,534	0.25	-
Parks	15,008,899	3,241,936	-	11,766,963	83.00	1.00
Recreation	40,510,287	15,389,651	-	25,120,636	186.75	-
Zoo, Arts and Parks-Admin	365,128	-	-	365,128	2.00	-
Tota	136,492,460	35,694,585	300,000	101,097,875	859.50	29.00

Note: Eccles Theater and Golf include depreciation, compensated absences, GASB 68 pension expense and GASB 45 OPEB expense, all non-cash expenses, of \$3,696,408 and \$1,153,885, respectively.



6

Operational Funding Sources



COMMUNITY SERVICES

Recreation

Operations	(\$595,724)
 Close Crestwood Pool for 2021 (Revenue -\$51,220 / Expense -\$63,404) 	(\$12,184)
 Delay Start of Drop-In Daycare until 2021 (Revenue -\$21,400 / Expense -\$126,363) 	(\$104,963)
 Cancel 2021 Corporate Games (Revenue -\$140,700 / Expense -\$185,153) 	(\$44,453)
 Eliminate 2021 Conference Travel 	(\$52,200)
 Extend Draper Recreation Modified Operations (Revenue \$583,308 / Expense \$681,691) 	\$98,383
 Operations Economic Recovery 	(\$480,307)

Capital	\$721,067
 Recreation 50% Equipment Restoration 	\$356,220
 ADA Transition Plan, Ph. 3 	\$48,497
 Gene Fullmer – Replace Chiller 	\$160,000
 JL Sorenson – Pool Deck Repairs 	\$47,475
 P&R Overhead 	\$108,875



Operations	(\$298,965)
 Debt Service Increase 	\$29,588
 Magna Regional Park (1.00 FTE) 	\$140,099
 White City Trail (Revenue \$3,500 / Expense \$3,500) 	\$0
 Wheeler Outdoor Education Center 	\$64,880
Operations Economic Recovery	(\$533,532)

Capital	\$4,982,659
TRCC FundsParks 50% Equipment Restoration	\$154,907
 Valley Regional Park – Softball Complex, Ph. 1 	\$1,504,689
 Jordan River Trail – Water Hazards 	\$500,000
 Wheeler Farm – Gravel Pathway 	\$52,750
 Miller Donation Valley Regional Park – Softball Complex, Ph. 1 	\$2,000,000
Transportation Choice FundsCardiff By-Pass Trail	\$100,000
Bonneville Shoreline Trail – Westside	\$20,000
 Jordan River Area Ph. 1 	\$245,313
 Rose & Yellowfork Canyon Trails 	\$405,000



9

Operations (Proprietary Fund)	(\$2,962,695)	Capital
Operations Economic Recovery Operations Economic Recovery Operations Economic Recovery Operations Economic Recovery	(\$2,469,407)	 Golf Overhe
(Revenue \$3,229,650 / Expense \$760,243)		 Meadowbro
 Maintain Healthy Fund Balance (Revenue \$730,710 / Expense -\$62,578) 	(\$793,288)	 Meadowbro
 Balance Sheet Purchases 	\$300,000	 Old Mill GC

Capital	\$278,472
 Golf Overhead 	\$3,472
 Meadowbrook GC – Re-Drill Well 	\$200,000
 Meadowbrook GC – Fire Alarm Panel 	\$25,000
 Old Mill GC – Fire Alarm Panel 	\$25,000
 South Mountain GC – Fire Alarm Panel 	\$25,000

SALT LAKE COUNTY COMMUNITY

Arts & Culture Community Services Department

Operations	(\$930,203)	Capital	\$538,785
 Mid-Valley Staffing Internal 	(\$96,578)	 Capital Theater Freight Elevator 	\$70,000
Redeployment		 Arts & Culture 50% Equipment 	\$85,668
 Full Open 06/01/21 (Revenue \$487,297 / Expense -\$326,176) 	(\$813,473)	Restoration	
 Additional Redeployment Savings 	(\$114,467)	 A&C Security Camera and Fire System Replacements 	\$94,800
 Payroll Time Allocation True Up 	\$62,765	 UMOCA Ceiling Tile and Lighting 	\$24,000
 Restore Building Operations 	\$84,124	Replacement	
Reductions		 A&C 2-Way Radio System Upgrade, 	\$40,000
Centralized Service True-Up (Reverue \$40,007 / Fyrance \$4,545)	(\$36,092)	Ph. 3	
(Revenue \$40,607 / Expense \$4,515)		 RW HVAC Upgrade, Ph. 1 	\$60,000
 Restore Program Reductions 	\$36,684	 A&C Timeclock Plus 	\$34,000
 Mid-Valley Pro-Rate Open 03/31/21 (Revenue -\$57,049 / Expense -\$110,215) 	(\$53,166)	UMOCA Access Control Improvements	\$50,625
Cultural Core Program	\$250,000	 AH Ticket Lobby Security Door Upgrade 	\$26,000
	, , , , , , , , , , , , , , , , , , , ,	 Arts & Culture Overhead 	\$53,692

UPACA Eccles Theater

Operations (Proprietary Fund)	(\$169,274)	Capital	\$1,856
• Full Open 06/01/21 (Revenue \$2,767,497 / Expense \$733,349)	(\$2,034,148)	Eccles Theater Overhead	\$1,856
 Reduce Building Equipment 	(\$150,000)		
 Reduce Site Equipment (Revenue -\$25,000 / Expense -\$50,000) 	(\$25,000)		
 Arts for All Program True-Up (Revenue -\$81,750 / Expense \$293,250) 	\$375,000		
 Payroll Time Allocation True-Up (Revenue \$11,065 / Expense \$53,106) 	\$42,041		
 Centralized Service True-Up (Revenue -\$24,523 / Expense \$50,039) 	\$74,562		
 Mid-Valley Internal Redeployment (Revenue -\$2,279 / Expense -\$48,270) 	(\$45,991)		
 Additional Redeployment Savings (Revenue -\$7,631 / Expense -\$38,155) 	(\$30,524)		
 Reduced Capacity through 09/01/21 (Revenue -\$2,122,595 / Expense -\$497,809) 	\$1,624,786		

COMMUNITY SERVICES

\$14,395

\$14,395

County Library Community Services Department

Operations	\$616,249	Capital
Employee Travel	(\$36,100)	 Library Overhead
 Custodial FTEs (-3.00 FTEs) 	\$0	
 Appropriation Unit Shifts 	\$0	
 Daybreak Library (21.50 FTEs) ~ Annualization \$1,464,473 	\$473,503	
 Granite Library (6.50 FTEs) Annualization \$436,927 	\$178,846	
 Credit Card Fee Accounting (Revenue \$33,000 / Expense \$33,000) 	\$0	

Equestrian Park Community Services Department

Operations	\$27,247
 Increased Event Activity and 	\$27,247
Maintenance	
(Revenue \$164,383 / Expense \$191,630)	

Capital	\$250,059
 Equestrian Park 50% Equipment Restoration 	\$25,751
 Indoor Arena Roof Repair 	\$64,650
 Indoor Arena Rain Gutter 	\$15,188
 Racetrack Railing 	\$19,500
 Heavy Equipment Fence 	\$51,800
 Covered Storage Area in Compound D 	\$28,000
 Covered Arena Sun Shield 	\$38,850
 Equestrian Park Overhead 	\$6,320

14

Clark Planetarium

Operations	\$0	Capital	\$92,109
 Personnel Annualization (Revenue \$98,886 / Expense \$98,886) 	\$0	Planetarium Overhead	\$17,109
		Northrop Grumman Contribution Capital Exhibits	\$75,000

Zoo, Arts and Parks Community Services Department



Operations	\$0 Capital	\$0
------------	-------------	-----

TRCC - Requests Community Services Department

TRCC – Gov't Requests	\$121,556	TRCC – Other Requests	\$0
 Murray City – Theater Renovation 	\$121,556		\$0

TRCC - Commitments

Community Services Department

Annual Total Outside Request

•	20	21
---	----	----

•	2021 New Request	\$121,556
•	2020 Previous Commitment	\$100,000
•	2019 Previous Commitment	\$720,000
•	Available Outside Funding	\$0

• 2022

•	2019 Previous Commitment	\$10,000
•	2020 Previous Commitment	\$100,000
•	Available Outside Funding	\$3,000,000

• 2023

•	2020 Previous Commitment	\$100,000
•	Available Outside Funding	\$3,000,000

• 2024

Available Outside Funding \$:	3,000,000
---	-----------

Thank You!

