Weekly COVID-19 Update

January 25, 2022

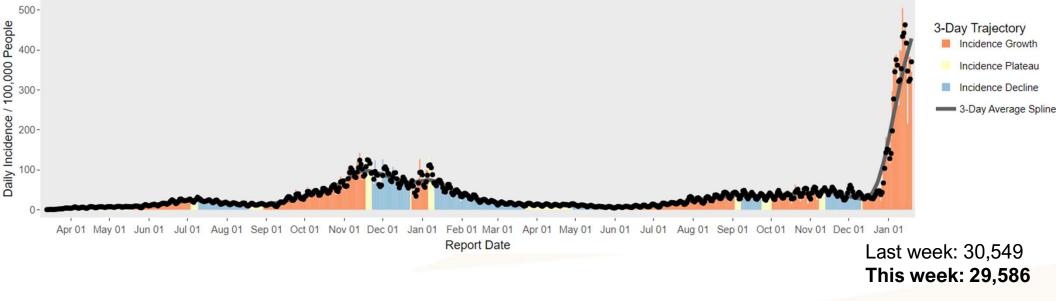


Overview

Salt Lake County 7-Day Trend **COVID-19 Metrics** 43.1% Positivity 7-Day Average Percent Positivity 6% 4983 Cases Per 14-Day Case Rate 22% 100K People 4.6% 7-Day Total ICU Utilization 83% Total Utilization 7-Day Non-ICU Hospital Utilization 64% Total Utilization 7-Day COVID Non-ICU Hospital Utilization 14.5% COVID Utilization 30%



Incidence Trajectory: Salt Lake County

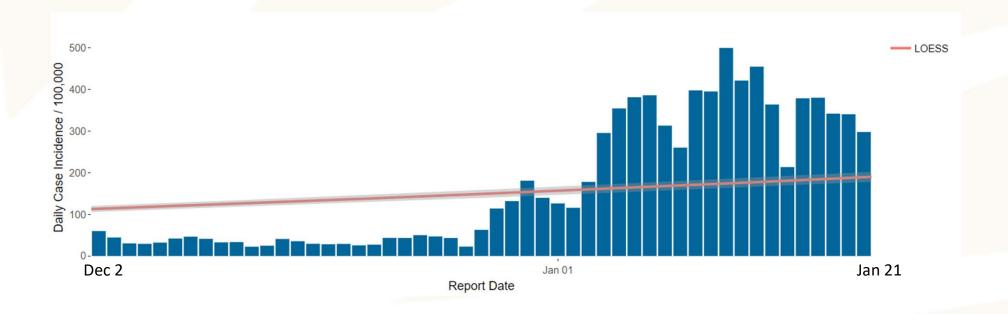




Data as of 1/19/2022

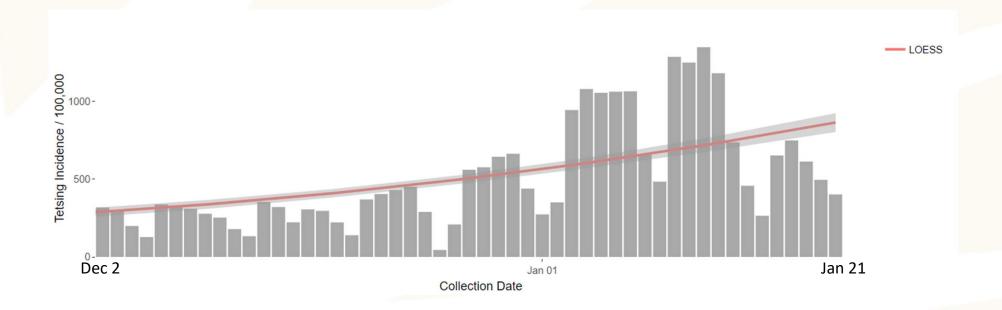
963 cases

Cases are Plateauing





Tests are Plateauing



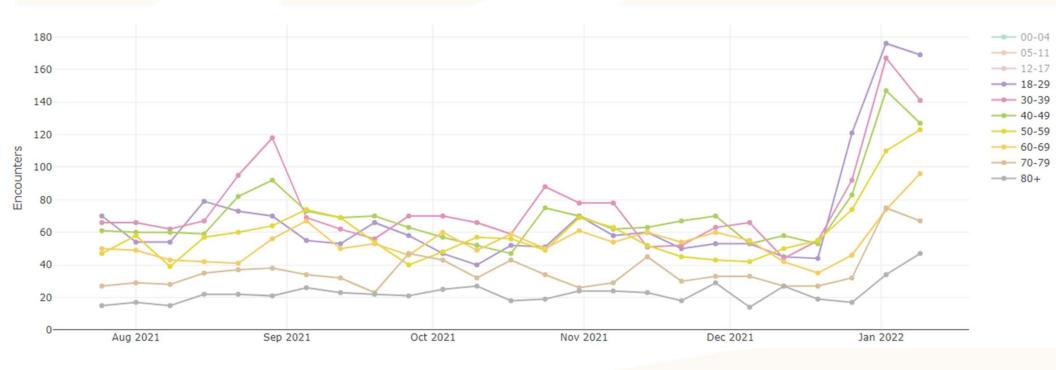


ED visits for COVID-Like Illness (CLI) are increasing among pediatrics, especially in kids aged 0-4





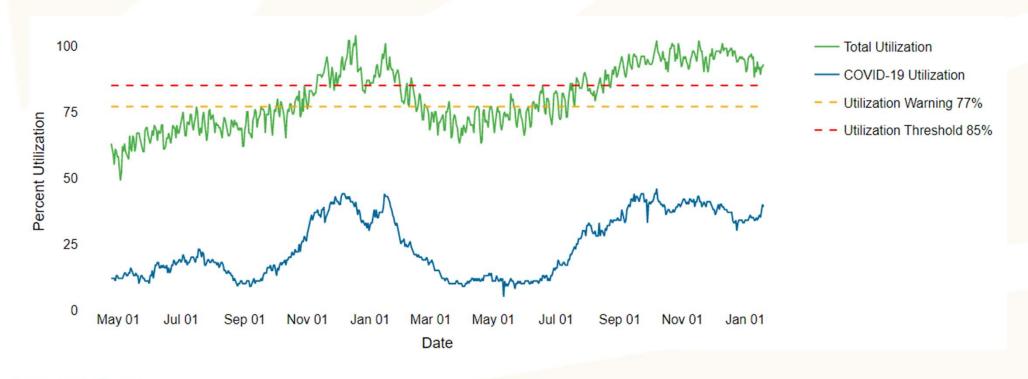
ED visits for CLI are decreasing, but remain high for all age groups





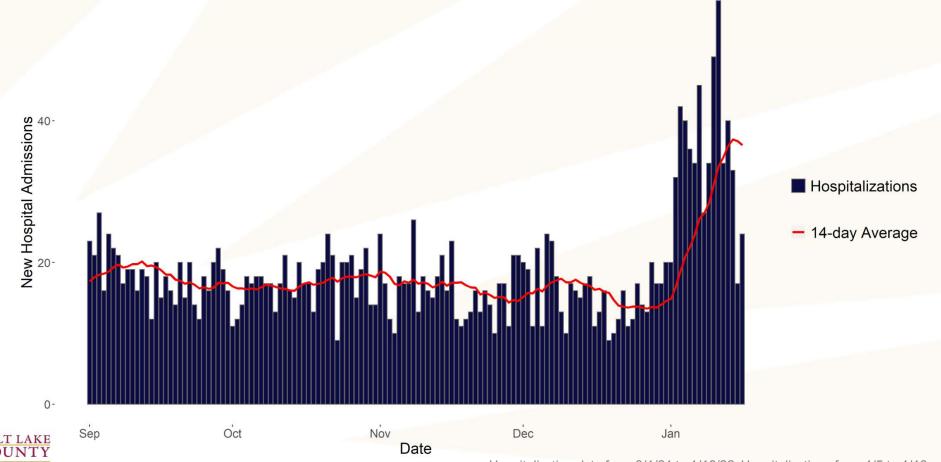
Statewide ICU Utilization

93% of ICU beds are occupied; 39% are COVID patients





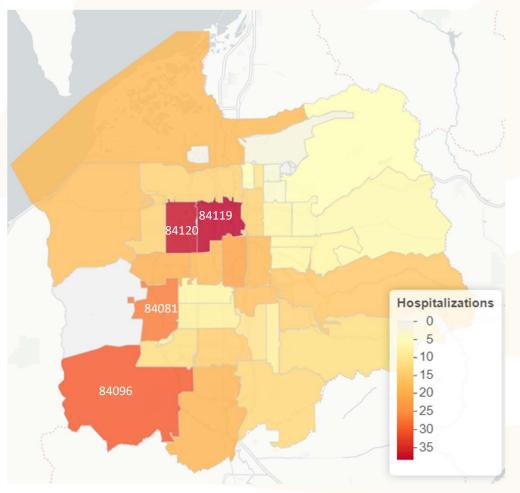
14-day Average Hospitalizations Remain High





Hospitalization data from 9/1/21 to 1/16/22. Hospitalizations from 1/5 to 1/16 are incomplete and do not include pending reports. Data will backfill.

Hospitalization Hotspots, Past 14 Days

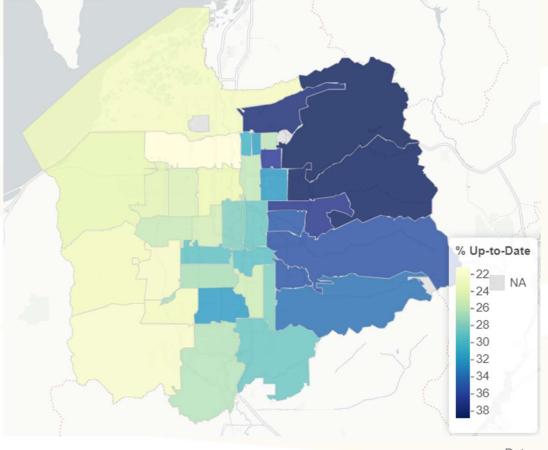


- 84119, West Valley
 - 38 hospitalizations
 - 12 from last wk
- 84120, West Valley
 - 37 hospitalizations
 - 1 6 from last wk
- 84096, Herriman
 - 30 hospitalizations
 - 1 6 from last wk
- 84081, West Jordan
 - 27 hospitalizations
 - 1 6 from last wk



30.5% of Eligible Population are Up-to-Date on their COVID-19 Vaccination

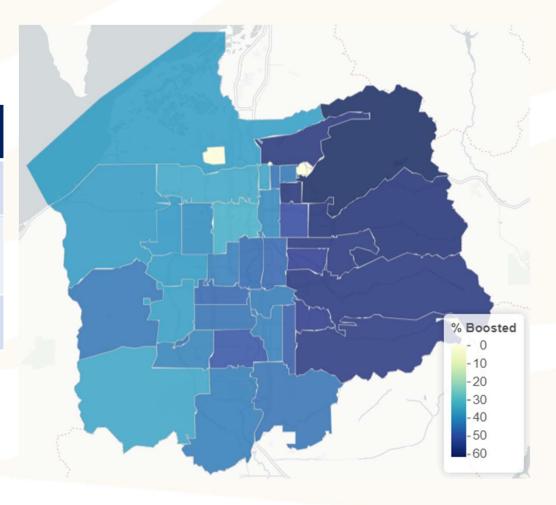
Vaccination Status	% of Eligible Population
Up-to-Date	30.5%
Vaccinated, not up- to-date	35.5%
Unvaccinated	34%





46% of Eligible Population has Received a Booster

Zip Codes With Lowest % Boosted	Zip Codes With Highest % Boosted
84119 (33.2%, West Valley)	84108 (60.8%, SLC – Foothills)
84104 (34.7%, Glendale)	84105 (58.4%, SLC – SE Liberty)
84096 (35.4%, Herriman)	84109 (58.5%, SLC/Millcreek)



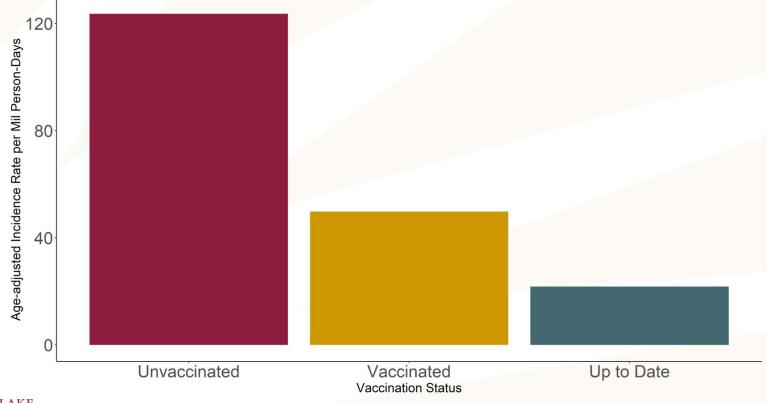


In the past 28 days, unvaccinated individuals had

- 2.75x more risk of being hospitalized with COVID-19 than vaccinated (but not up-to-date) individuals
- 6.38x more risk of being hospitalized with COVID-19 than up-todate individuals



28-Day Age-adjusted Hospitalization Rates



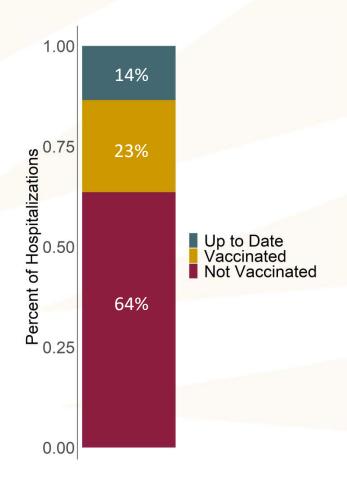


Data span 12/19/2021 – 1/16/2022

These estimates may change quickly as new hospitalizations are identified and should be considered preliminary

Data shown are for ages 12+

In the past 28 days, 86.5% of hospitalizations were in individuals who were not up-to-date





COVID-19 Case Rates By School District – All Grades

School District	Case Rate, All Grades: 1/3/22-1/14/22	% of Population Tested: 1/3/22-1/14/22	% Positivity: 1/3/22-1/14/22
Canyons	3768	11.5	37.8
Granite	Granite 3746		34.7
Jordan	2994	7.4	44.4
Murray City	3031	9.4	42.3
Salt Lake City	3357	10.6	38.8



Test to Stay Update

School	Number Tested	Number Positive	% Positivity	% Not Tested
Murray	804	90	11.2%	48%
Copper Hills	1606	343	21.4%	45%
Herriman	1483	239	16.1%	28%
Riverton	1279	189	14.8%	43%

